

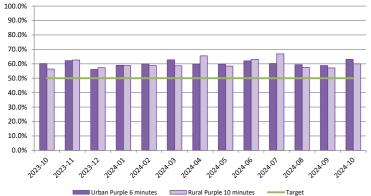


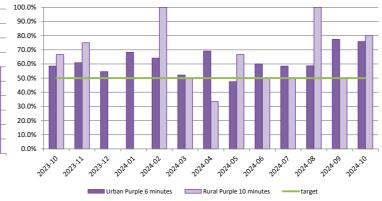
1. Response Times

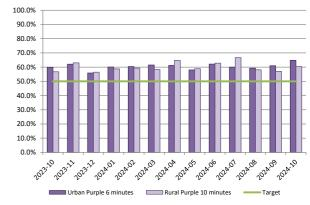
	Hato Hone St John Ambulance									
	Purple Calls				Red Calls					
	Url	ban	Ru	ral	U	rban	Rural			
Target	50% 6 min.	95% 12 min.	50% 10 min.	95% 25 min.	50% 8 min.	95% 20 min.	50% 12 min.	95% 30 min.		
Oct-24	63%	96%	60%	95%	44%	94%	44%	89%		
2024-25 YTD	60%	96%	60%	97%	43%	93%	43%	88%		
12 Mths rolling (Nov23-Oct24)	60%	96%	60%	97%	45%	93%	45%	89%		
12 Mths rolling (Nov22-Oct23)	58%	96%	56%	97%	40%	90%	42%	88%		

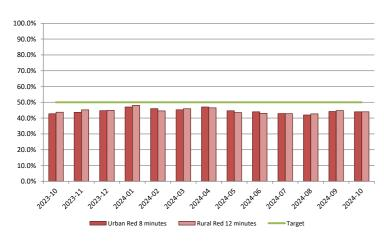
Wellington Free Ambulance									
	Purpl	e Calls	Red Calls						
Urban Rural				Urban Rural					
50% 6 min.	95% 12 min.	50% 10 min.	95% 25 min.	50% 8 min.	95% 20 min.	50% 12 min.	95% 30 min.		
76%	100%	80%	100%	41%	85%	40%	92%		
68%	98%	73%	100%	39%	85%	39%	92%		
62%	95%	62%	97%	37%	84%	38%	91%		
57%	93%	57%	98%	35%	84%	37%	90%		

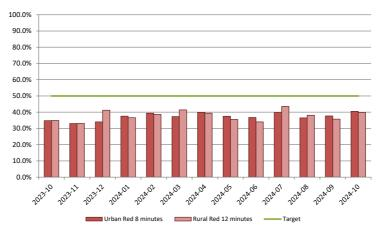
National Performance									
Purple Calls Red Calls									
Url	oan	Rural		Urban Rural					
50% 6 min.	95% 12 min.	50% 10 min.	95% 25 min.	50% 8 min.	95% 20 min.	50% 12 min.	95% 30 min.		
65%	97%	60%	95%	44%	93%	44%	89%		
61%	96%	61%	97%	43%	92%	43%	89%		
61%	96%	60%	97%	44%	92%	44%	89%		
58%	96%	56%	97%	39%	89%	42%	88%		

















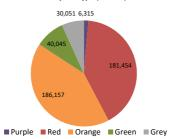
2. Total number of Incidents

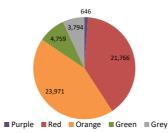
	Hato Hone St John Amb	Wellington Free Ambulance	National Performance		
Oct-24	45,135	Oct-24 5,984	Oct-24 51,119		
YTD:	184,936	YTD: 24,018	YTD: 208,954		
12 Mths rolling (Nov23-Oct24)	541,743	70,280	612,023		
12 Mths rolling (Nov22-Oct23)	534,823	69,126	603,949		

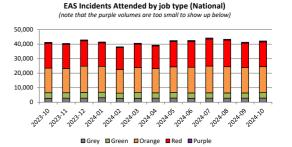
^{*} table above includes hear/treat volumes as well as 'other' incidents that don't fall into a category - therefore these totals won't match the sum of the pie charts below which are based on attended jobs only.

EAS Incidents Attended by Job type (St John): 2023-11 to 2024-10

EAS Incidents Attended by Job type (WFA): 2023-11 to 2024-10

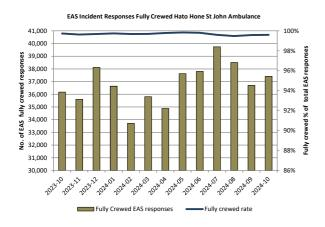


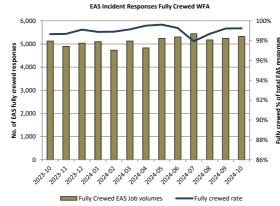


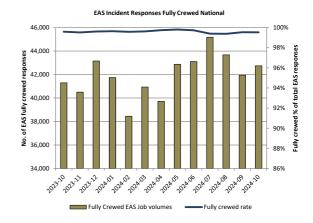


3. Incident responses fully crewed

	Hato Hone St John Amb				National Performance		
Oct-24	100%	Oct-24	on Free Ambulance 99%	00	ct-24	100%	
YTD:	100%	YTD:	99%	YT	ΓD:	99%	
12 Mths rolling (Nov23-Oct24)	100%		99%			100%	
12 Mths rolling (Nov22-Oct23)	100%		98%			100%	











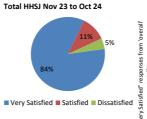
4. Improving customer experience

Surveyed patients reporting as very satisfied with service

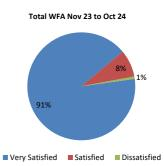
Hato Hone St John Ambulance		Wellington Free Ambulance			
Aug-24 - Oct-24:	82%	Aug-24 - Oct-24:	9	1%	
Last 12 months AVG:	84%	Last 12 months AVG:	9	1%	

Q14 How satisfied were you with your Wellington Free Ambulance experience (from the initial 111 call through to delivery at the next place of care)?









5. Improving clinical outcomes

Cardiac arrest - Return of spontaneous circulation (ROSC) sustained to arrival at hospital

Rolling Quarter Starting	Eve	nts	ROS	SC	%	
Rolling Quarter Starting						
Oct-23 - Dec-23	134	23	67	11	50%	48%
Nov-23 - Jan-24	126	17	66	9	52%	53%
Dec-23 - Feb-24	127	11	63	5	50%	45%
Jan-24 - Mar-24	142	9	75	6	53%	67%
Feb-24 - Apr-24	136	13	65	9	48%	69%
Mar-24 - May-24	138	13	64	9	46%	69%
Apr-24 - Jun-24	133	16	63	10	47%	63%
May-24 - Jul-24	136	15	62	8	46%	53%
Jun-24 - Aug-24	129	13	61	6	47%	46%
Jul-24 - Sep-24	123	13	55	7	45%	54%

