

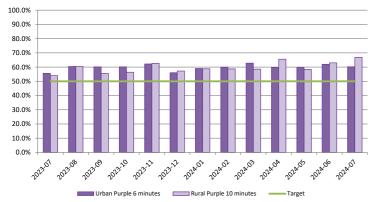


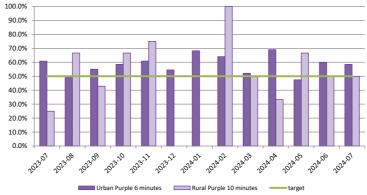
# 1. Response Times

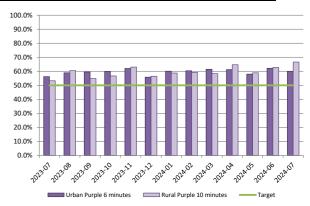
	Hato Hone St John Ambulance								
	Purple Calls				Red Calls				
	Url	ban	Ru	ıral	Ū	rban	Rural		
Target	50% 6 min.	95% 12 min.	50% 10 min.	95% 25 min.	50% 8 min.	95% 20 min.	50% 12 min.	95% 30 min.	
Jul-24	60%	96%	67%	98%	43%	93%	43%	88%	
2024-25 YTD	60%	96%	67%	98%	43%	93%	43%	88%	
12 Mths rolling (Aug23-Jul24)	60%	96%	60%	97%	44%	93%	45%	89%	
12 Mths rolling (Aug22-Jul23)	57%	96%	56%	97%	38%	89%	42%	88%	

	Wellington Free Ambulance								
		Purpl	e Calls	Red Calls					
	Urb	an	n Rural			ban	Rural		
	50% 6 min.	95% 12 min.	50% 10 min.	95% 25 min.	50% 8 min.	95% 20 min.	50% 12 min.	95% 30 min.	
ĺ	58%	94%	50%	100%	40%	85%	44%	95%	
	58%	94%	50%	100%	40%	85%	44%	95%	
	58%	93%	57%	98%	37%	83%	37%	90%	
	58%	93%	58%	95%	36%	85%	38%	91%	

National Performance									
	Purple	Calls		Red Calls					
Url	ban	Ru	ıral	Urban Rural					
50% 6 min.	95% 12 min.	50% 10 min.	95% 25 min.	50% 8 min.	95% 20 min.	50% 12 min.	95% 30 min.		
60%	96%	67%	98%	42%	92%	43%	88%		
60%	96%	67%	98%	42%	92%	43%	88%		
60%	96%	60%	97%	43%	91%	44%	89%		
57%	96%	56%	97%	38%	89%	42%	88%		

















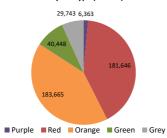
#### 2. Total number of Incidents

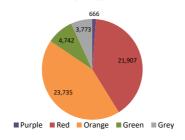
	Hato Hone St John Amb		National Performance
Jul-24	48,027	Jul-24 6,247	Jul-24 54,274
YTD:	540,140	YTD: 69,872	YTD: 610,012
12 Mths rolling (Aug23-Jul24)	542,142	70,169	612,311
12 Mths rolling (Aug22-Jul23)	527,246	68,428	595,674

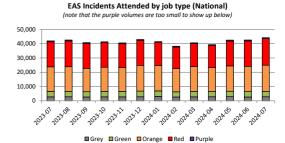
<sup>\*</sup> table above includes hear/treat volumes as well as 'other' incidents that don't fall into a category - therefore these totals won't match the sum of the pie charts below which are based on attended jobs only.

#### EAS Incidents Attended by Job type (St John): 2023-08 to 2024-07

## EAS Incidents Attended by Job type (WFA): 2023-08 to 2024-07

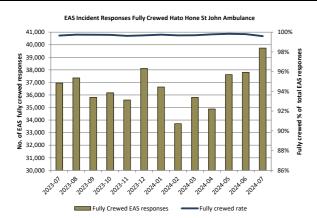


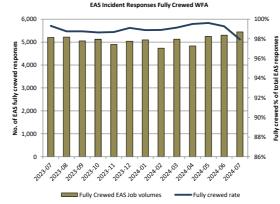


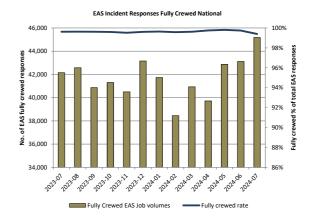


## 3. Incident responses fully crewed

	Hato Hone St John Amb	Wellington Free Ambulance	National Performance
Jul-24	100%	Jul-24 98%	Jul-24 99%
YTD:	100%	YTD: 99%	YTD: 100%
12 Mths rolling (Aug23-Jul24)	100%	99%	100%
12 Mths rolling (Aug22-Jul23)	100%	98%	100%









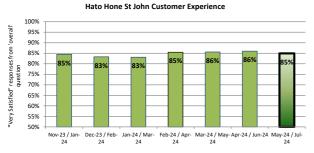


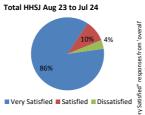
# 4. Improving customer experience

## Surveyed patients reporting as very satisfied with service

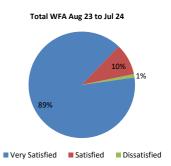
Hato Hone St John Ambulance		Wellington Free Ambulance		
May-24 - Jul-24:	85%	May-24 - Jul-24:	91%	
Last 12 months AVG:	86%	Last 12 months AVG:	89%	

Q14 How satisfied were you with your Wellington Free Ambulance experience (from the initial 111 call through to delivery at the next place of care)?









#### 5. Improving clinical outcomes

#### Cardiac arrest - Return of spontaneous circulation (ROSC) sustained to arrival at hospital

Rolling Quarter Starting	Eve	Events		ROSC		%	
Noming Quarter Starting							
Jul-23 - Sep-23	145	15	67	6	46%	40%	
Aug-23 - Oct-23	152	18	72	8	47%	44%	
Sep-23 - Nov-23	147	24	73	12	50%	50%	
Oct-23 - Dec-23	134	23	67	11	50%	48%	
Nov-23 - Jan-24	126	17	66	9	52%	53%	
Dec-23 - Feb-24	127	11	63	5	50%	45%	
Jan-24 - Mar-24	142	9	75	6	53%	67%	
Feb-24 - Apr-24	136	13	65	9	48%	69%	
Mar-24 - May-24	138	13	64	9	46%	69%	
Apr-24 - Jun-24	133	16	63	10	47%	63%	

